

COAST MIDDLE EAST WEEKLY GCC Stock Review

Thursday, May 21, 2015

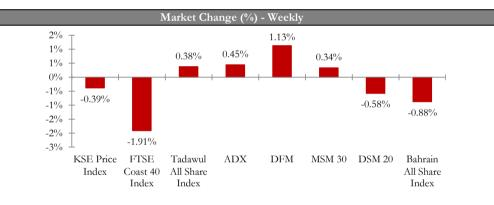
Market Summary

Indices Performance

GCC financial markets this week were in positive territory. UAE DFM recorded as the top gainer with 1.13% increase compared to the previous week, while the top loser was FTSE Coast 40 Index which decreased by 1.91% compared to the previous week.

Market Summary

dfm	Index	Previous	Current	Change	Change
		14-May-15	21-May-15	Points	Δ
Kuwait	KSE Price Index	6,356.83	6,332.27	(24.56) 🕹	-0.39%
	FTSE Coast 40 Index	50.16	49.20	(0.96) 🗸	-1.91%
Saudi Arabia	Tadawul All Share Index	9,731.54	9,768.09	36.55 🔶	0.38%
UAE	ADX	4,629.99	4,650.66	20.67 👚	0.45%
	DFM	4,072.68	4,118.60	45.92 🔶	1.13%
Oman	MSM 30	6,361.86	6,383.35	21.49 🕇	0.34%
Qatar	DSM 20	12,515.86	12,443.49	(72.37) 🕹	-0.58%
Bahrain	Bahrain All	1,391.93	1,379.68	(12.25) 🗸	-0.88%



News During the Week

Nasdaq Dubai said on Sunday Emirates NBD had listed \$951 million (Dh3.5 billion) of bonds, reflecting the banks continuing expansion as a leading regional financial institution.

- > Sultanate's imports has seen sustained decline over the past two years recording RO 11.3 billion by the end of 2014 compared with RO 13.2 billion at the end of 2013. On the other side, non-oil exports increased by 6 per cent by the end of 2014 to RO 3.6 billion.
- > Global Investment House announced its financial results for the first quarter ended March 31, 2015. During Q1 2015, the Company recorded a net profit of KD 1.8 million and fee revenues of KD 3.6 million reflecting a 5.7% growth over the quarter ended March 31, 2014.
- > The value of Saudi rice imports to the Kingdom from India grew by 58 percent, reaching \$1.19 billion (SR4.46 billion) by the end of 2014, compared to \$752.67 million (SR2.82 billion) in 2013, according to Indian Consul General Bawa Syed Mubarak.
- > Saudi Arabia's Central Department of Statistics released the following April consumer price data on Sunday, showing inflation flat at its March level, which was the lowest since at least September 2012 when the current data series began.
- > Kuwait's Agility, one of the largest Gulf logistics companies, reported a 5 percent rise in first-quarter net profit on Sunday. The firm's net profit in the three months to March 31 was 11.8 million dinars (\$39.20 million), compared with 11.2 million dinars in the same period a year ago, it said in a bourse filing.

us document and its content are prepared for your personal information purposes only and it is not an offer, or the licitation of an offer, to buy or sell a security or enter into any other agreement. Projections of potential risk or return are ustrative, and should not be taken as limitations of the maximum possible loss or gain. The information and any views pressed are given as at the date of writing and subject to change. While the information has been obtained from sources lieved to be reliable we do not represent that it is accurate or complete and it should not be relied on as such. Coast vestment and Development Company, its affiliates and subsidiaries accept no liability for any direct or consequential loss ising from use of this document or its contents. At any time, Coast Investment and Development Company or its apployees may have a position, subject to change, in any securities or instruments referred to, or provide services to the Coast Investment & Development Co. Shuhada Street, Al Sharq Area

P. O. Box 26755, Safat 13128 - Kuwait Tel: + 965 22230555 Fax: + 965 22408932

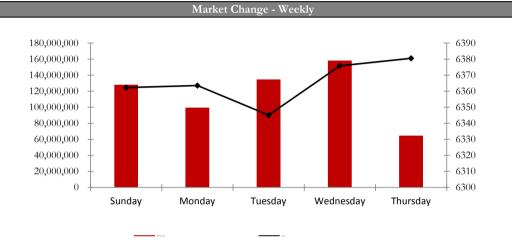
COAST GCC WEEKLY

Market Review

مشركة الساحب للت خية والاست تتكارش م. ك. ع COAST INVESTMENT & DEVELOPMENT CO. K.S.C.P

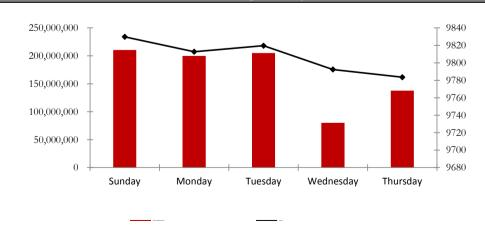
KUWAIT

Market	Unit	Previous	Current	Change
		14-May-15	21-May-15	Δ
KSE Price Index	(x)	6,356.83	6,332.27	-0.39%
FTSE Coast 40 Index	(x)	50.16	49.20	-1.91%
Average Volume Traded	(000's)	158,955,335	131,038,597	-17.56%
Average No of Trades	(000's)	3,692	3,551	-3.81%
Average Value Traded(U.S \$)	(\$ 000's)	49,512,991	50,875,403	2.75%



SAUDI ARABIA

Market	Unit	Previous	Current	Change
		14-May-15	21-May-15	Δ
Tadawul All Share Index	(x)	9,731.54	9,768.09	0.38%
Average Volume Traded	(000's)	227,439,324	287,084,851	26.22%
Average No of Trades	(000's)	117,695	150,818	28.14%
Average Value Traded(U.S \$)	(\$ 000's)	1,721,133,415	2,281,213,587	32.54%

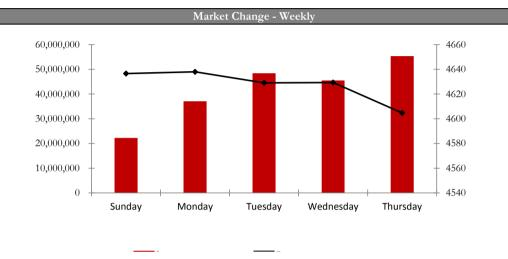


Market Change - Weekly



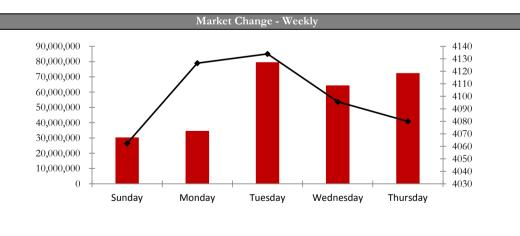
UNITED ARAB EMIRATES (Abu Dhabi)

Market	Unit	Previous	Current	Change
		14-May-15	21-May-15	Δ
ADX	(x)	4,629.99	4,650.66	0.45%
Average Volume Traded	(000's)	95,898,458	78,591,827	-18.05%
Average No of Trades	(000's)	1,894	1,765	-6.83%
Average Value Traded(U.S \$)	(\$ 000's)	55,300,690	56,294,509	1.80%



UNITED ARAB EMIRATES (Dubai)

Market	Unit	Previous	Current	Change
		14-May-15	21-May-15	Δ
DFM	(x)	4,072.68	4,118.60	1.13%
Average Volume Traded	(000's)	528,698,325	406,448,260	-23.12%
Average No of Trades	(000's)	7,227	5,943	-17.77%
Average Value Traded(U.S \$)	(\$ 000's)	191,951,232	173,704,066	-9.51%

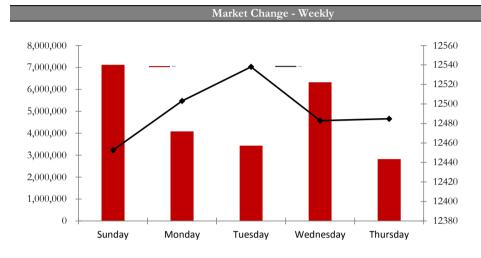


COAST GCC WEEKLY



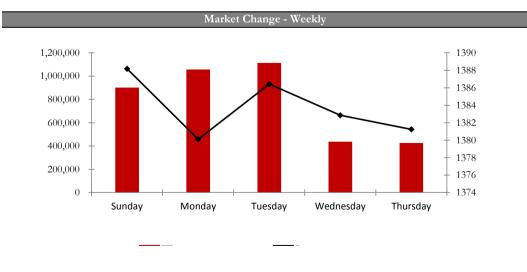
Market Review

Q A T A R						
Market	Unit	Previous	Current	Change		
		14-May-15	21-May-15	Δ		
DSM 20	(x)	12,515.86	12,443.49	-0.58%		
Average Volume Traded	(000's)	15,192,835	19,655,301	29.37%		
Average No of Trades	(000's)	6,182	7,206	16.57%		
Average Value Traded(U.S \$)	(\$ 000's)	149,510,262	173,835,184	16.27%		



BAHRAIN

Market	Unit	Previous	Current	Change
		14-May-15	21-May-15	Δ
Bahrain All Share Index	(x)	1,391.93	1,379.68	-0.88%
Average Volume Traded	(000's)	5,544,978	2,916,319	-47.41%
Average No of Trades	(000's)	109	63	-42.05%
Average Value Traded(U.S \$)	(\$ 000's)	1,813,845	1,424,007	-21.49%

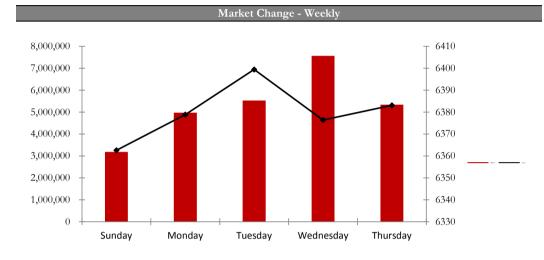


Page 4

مشركة الساحب للمت خمية والاست تقارش م. د. ع COAST INVESTMENT & DEVELOPMENT CO. K.S.C.P

Market Review

	Om	an		
Market	Unit	Previous	Current	Change
		14-May-15	21-May-15	Δ
MSM 30	(x)	6,361.86	6,383.35	0.34%
Average Volume Traded	(000's)	17,335,126	16,120,006	-7.01%
Average No of Trades	(000's)	718	757	5.32%
Average Value Traded(U.S \$)	(\$ 000's)	11,111,213	12,760,999	14.85%



Coast Investment &

Tel: + 965 2223055 Fax: + 965 2240893