

Change

Change

COAST MIDDLE EAST WEEKLY GCC Stock Review

dfm

Thursday, June 4, 2015

Market Summary

GCC financial markets this week were in positive territory. Qatar DSM 20 recorded as the top gainer with 1.60% increase compared to the previous week, while the top loser was Saudi Arabia Tadawul Index Index which decreased by 0.91% compared to the previous week.

Previous

Index

Market Summary

Indices Performance

News During the Week

uiiii	-	nuca	110				Change		Change
			28	3-May-15	04-	Jun-15	Р	oints	Δ
Kuwait	KSE Price Index		(6,314.83	6,3	323.84		9.01 个	0.14
	FTSE Coast 40 In	dex		48.78		49.25	(0.47 🔶	0.96
Saudi Arabia	Tadawul All Share	Index	9	9,757.07	9,0	668.10	(8	8.97) 🕹	-0.91
UAE	ADX		4	4,516.56	4,5	587.23	7	0.67 🔶	1.56
	DFM		4	4,000.50	4,()32.24	3	1.74 숚	0.79
Oman	MSM 30		(6,390.40	6,4	162. 00	7	1.60 🔶	1.12
Qatar	DSM 20		1	1,902.07	12,0)92.25	19	0.18 🔶	1.60
Bahrain	Bahrain All			1,366.35	1,	367.06		0.71 🔶	0.059
	2% –			1.56%			1.60%		
		3	Iarket Ch	(0/)	W 7 11				
	2% –			1.56%			1.60%		
	2% +	0.96%				1.12%			
	1% +	0.9078			0.79%				
	1% + 0.14%							0.05%	
	0%		-			+		+	
	-1% +								
	-1% +								
	-2% L		-0.91%						
	KSE Price	FTSE	Tadawul	ADX	DFM	MSM 30	DSM 20	Bahrain	
	Index	Coast 40 Index	All Share Index					All Share Index	:
		Index	Index					Index	

- Muscat: A whopping OMR150 million investment has been planned by theMuscat Electricity Distribution Company (MEDC) for the next three years, until 2017, a top-level official of state-owned utility told the Times of Oman.
- > DOHA: The tourism sector's contribution to Qatari GDP touched QR28bn in 2014. Total number of tourists visited Qatar during the year reached 2.82million; Al Sharq reported citing data released by Qatar Tourism Authority (QTA).
- > Jazeera Airways announced that it formally submitted a letter of intent to acquire 35 percent of Kuwait Airways Company , which is currently undergoing a privatization process by the Government of Kuwait.
- > DOHA: Qatar's focus on infrastructure development will continue as per the country's original plans. An estimated \$21bn worth infrastructure projects are expected to be awarded in 2015 itself.

This document and its content are prepared for your personal information purposes only and it is not an offer, or the solicitation of an offer, to buy or sell a security or enter into any other agreement. Projections of potential risk or return are illustrative, and should not be taken as limitations of the maximum possible loss or gain. The information and any views expressed are given as at the date of writing and subject to change. While the information has been obtained from sources believed to be reliable we do not represent that it is accurate or complete and it should not be relied on as such. Coast Investment and Development Company, its affiliates and subsidiaries accept no liability for any direct or consequential loss arising from use of this document or its contents. At any time, Coast Investment and Development Company or its employees may have a position, subject to change, in any securities or instruments referred to, or provide services to the

Coast Investment & Development Co. Shuhada Street, Al Sharq Area

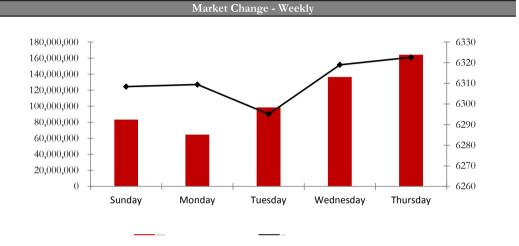
P. O. Box 26755, Safat 13128 - Kuwait Tel: + 965 22230555 Fax: + 965 22408932

COAST GCC WEEKLY

مشركة الساحب للست خية والاستقارش من ع COAST INVESTMENT & DEVELOPMENT CO. K.S.C.P

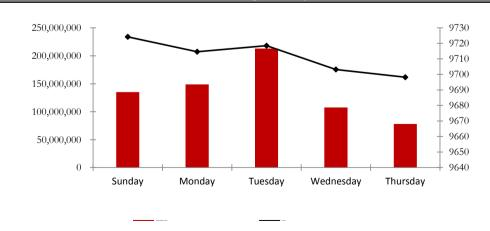
Market Review

K U W A I T							
Market Unit Previous Current Change							
		28-May-15	04-Jun-15	Δ			
KSE Price Index	(x)	6,314.83	6,323.84	0.14%			
FTSE Coast 40 Index	(x)	48.78	49.25	0.96%			
Average Volume Traded	(000's)	167,769,209	188,449,400	12.33%			
Average No of Trades	(000's)	4,142	4,419	6.69%			
Average Value Traded(U.S \$)	(\$ 000's)	55,418,463	195,055,332	251.97%			



SAUDI ARABIA

Market	Unit	Previous	Current	Change
		28-May-15	04-Jun-15	Δ
Tadawul All Share Index	(x)	9,757.07	9,668.10	-0.91%
Average Volume Traded	(000's)	235,528,500	172,758,487	-26.65%
Average No of Trades	(000's)	132,995	112,033	-15.76%
Average Value Traded(U.S \$)	(\$ 000's)	1,990,830,682	1,572,355,677	-21.02%



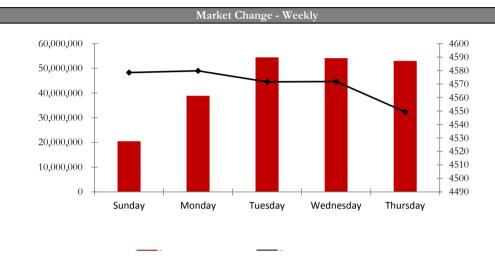
Market Change - Weekly

Page 2



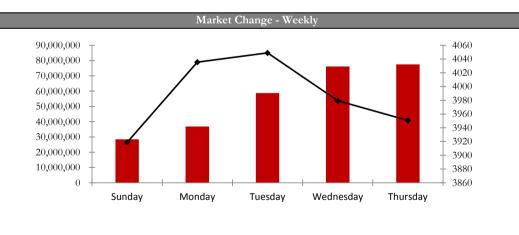
UNITED ARAB EMIRATES (Abu Dhabi)

Market	Unit	Previous	Current	Change
		28-May-15	04-Jun-15	Δ
ADX	(x)	4,516.56	4,587.23	1.56%
Average Volume Traded	(000's)	61,747,632	113,173,553	83.28%
Average No of Trades	(000's)	1,551	1,744	12.47%
Average Value Traded(U.S \$)	(\$ 000's)	64,704,639	54,639,933	-15.55%



UNITED ARAB EMIRATES (Dubai)

Market	Unit	Previous	Current	Change
		28-May-15	04-Jun-15	Δ
DFM	(x)	4,000.50	4,032.24	0.79%
Average Volume Traded	(000's)	268,175,641	432,512,056	61.28%
Average No of Trades	(000's)	4,714	6,518	38.27%
Average Value Traded(U.S \$)	(\$ 000's)	139,069,584	169,158,960	21.64%

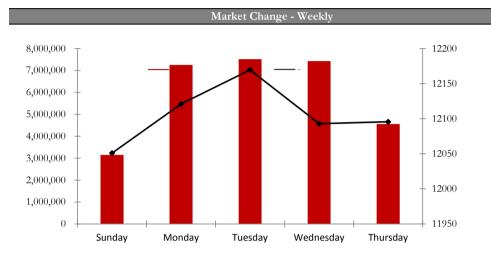


COAST GCC WEEKLY



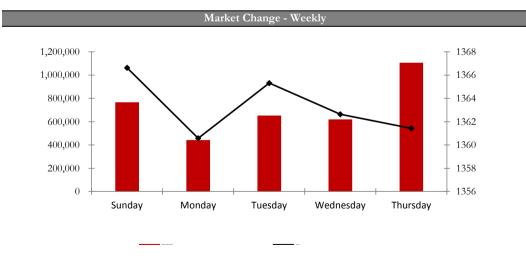
Market Review

Q A T A R							
Market Unit Previous Current Change							
		28-May-15	04-Jun-15	Δ			
DSM 20	(x)	11,902.07	12,092.25	1.60%			
Average Volume Traded	(000's)	30,366,468	15,534,104	-48.84%			
Average No of Trades	(000's)	7,608	6,564	-13.72%			
Average Value Traded(U.S \$)	(\$ 000's)	272,996,047	178,539,744	-34.60%			



BAHRAIN

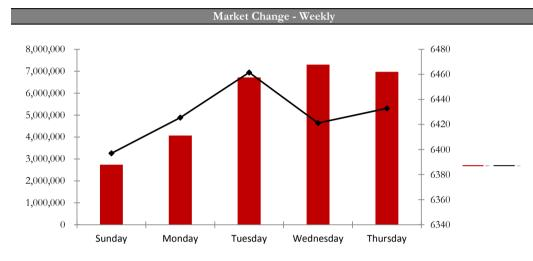
Market	Unit	Previous	Current	Change
		28-May-15	04-Jun-15	Δ
Bahrain All Share Index	(x)	1,366.35	1,367.06	0.05%
Average Volume Traded	(000's)	2,365,902	5,393,400	127.96%
Average No of Trades	(000's)	61	51	-15.84%
Average Value Traded(U.S \$)	(\$ 000's)	3,096,443	3,182,584	2.78%



مشركة الساحب للمت خمية والاست تقارش م. د. ع COAST INVESTMENT & DEVELOPMENT CO. K.S.C.P

Market Review

Oman						
Market	Unit	Previous	Current	Change		
		28-May-15	04-Jun-15	Δ		
MSM 30	(x)	6,390.40	6,462.00	1.12%		
Average Volume Traded	(000's)	11,229,491	13,197,770	17.53%		
Average No of Trades	(000's)	643	828	28.91%		
Average Value Traded(U.S \$)	(\$ 000's)	8,528,379	10,133,370	18.82%		



Coast Investment &

P. O. Box 26755, Safat 13128 -Tel: + 965 2223055 Fax: + 965 2240893